

TFPTL

Vishay

RoHS

COMPLIANT

Radial Leaded PTC - Nickel Thin Film Linear Thermistors



DESCRIPTION

These thermistors are based on a Nickel thin film resistor technology as thermal sensitive material. The device consists of a thin film ceramic chip with two tinned copper clad steel wire leads.

FEATURES

- Nickel thin film PTC element
- · High stability over the entire temperature range
- cUL recognized component: File E148885
- Epoxy coated UL 94 V-0 approved
- Material categorization: For definitions of compliance please see <u>www.vishav.com/doc?99912</u>

APPLICATIONS

Temperature measurement, sensing, compensation, and control in industrial and consumer applications. For on-board or remote sensing.

MARKING

The thermistors are laser marked with value and tolerance reference on an epoxy based coating. (Example: $102F = 10 \times 10^2 = 1000 \Omega 1 \%$)

MOUNTING

By soldering or welding in any position.

QUICK REFERENCE DATA					
PARAMETER	VA				
DESCRIPTION	TFPTL10	TFPTL15	UNIT		
Resistance value at 25 °C (2)	100 to 1K	Ω			
Tolerance on R ₂₅ -value ⁽²⁾	± 1;	%			
TCR at 25 °C	41	ppm/K			
Tolerance on TCR at 25 °C ⁽¹⁾	± 4	ppm/K			
Operating temperature range: at rated power at zero dissipation	-55 to +70 -55 to +150		°C		
Response time (in oil)	≈ 1.1 ≈ 1.6		S		
Dissipation factor δ (for information only)	2.9	3.4	mW/K		
Maximum rated power at 70 °C (P70)	75 100		mW		
Maximum working voltage RCWV (3)	30	V			
Climatic category (LCT/UCT/days)	55/150/56 -				
Weight	0.12 0.14				

Notes

⁽¹⁾ Contact Vishay if closer TCR lot tolerance is desired

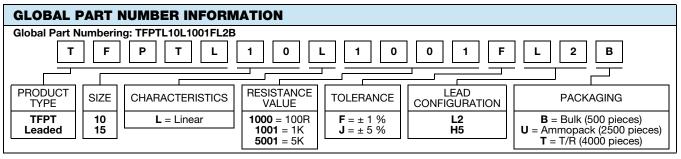
⁽²⁾ Other R_{25} -values and tolerances are available upon request

⁽³⁾ Rated continuous working voltage is maximum working voltage or $\sqrt{P_{70} \times R}$, whichever is less

STANDARD RESISTANCE VALUES at 25 °C in Ω										
100	150	220	330	470	680	1K	1.5K	2.2K	3.3K	4.7K
120	180	270	390	560	820	1.2K	1.8K	2.7K	3.9K	5.0K

Note

• Other R₂₅-values and tolerances are available upon request

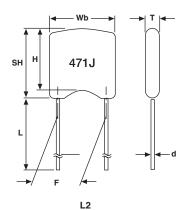


Revision: 25-Oct-11

Document Number: 33027

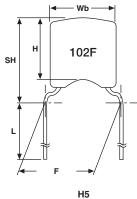
THIS DOCUMENT IS SUBJECT TO CHANGE WITHOUT NOTICE. THE PRODUCTS DESCRIBED HEREIN AND THIS DOCUMENT ARE SUBJECT TO SPECIFIC DISCLAIMERS, SET FORTH AT www.vishay.com/doc?91000

DIMENSIONS



www.vishay.com

Component outline for lead spacing 2.5 mm ± 0.8 mm (straight leads)



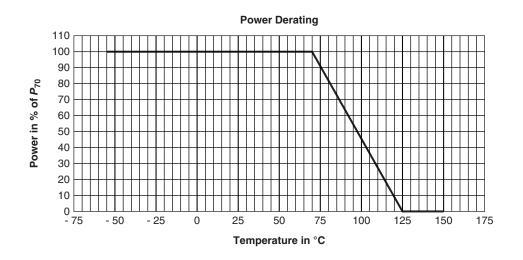
Component outline for lead spacing 5.0 mm ± 0.8 mm (flat bent leads)

	SIZ	E L10	SIZE L15		
	L2	H5	L2	H5	
Wb _{max.}		3.6	4.0		
H _{max.}		3.5	3.8		
SH _{max.} (seating height)	5.0	6.2	5.2	6.5	
d	0.5 ± 10 %				
L	25 min.				
F	2.5 ± 0.8	5.0 ± 0.8	2.5 ± 0.8	5.0 ± 0.8	
T _{max.}		2.2	2	.4	

Notes

Bulk packed types have a standard lead length L = 25 mm minimum

Thickness is defined as "T"



Note

• Zero power is considered as measuring power max. 1 % of rated power P₇₀

Revision: 25-Oct-11

2

For technical questions, contact: <u>nlr@vishay.com</u> THIS DOCUMENT IS SUBJECT TO CHANGE WITHOUT NOTICE. THE PRODUCTS DESCRIBED HEREIN AND THIS DOCUMENT ARE SUBJECT TO SPECIFIC DISCLAIMERS, SET FORTH AT <u>www.vishay.com/doc?91000</u>



PERFORMANCE					
TEST	MAXIMUM $\Delta R_{25}/R_{25}$ ⁽¹⁾				
Storage dry heat (5000 h at 125 °C)	± 0.25 %				
High temperature exposure (1000 h at 150 °C)	± 0.3 %				
Damp heat steady state, unloaded (1344 h at 40 °C/95 % RH)	± 0.2 %				
Thermal cycling (15 min at -55 °C, 15 min at 150 °C, 100 cycles)	± 0.2 %				
Thermal cycling (15 min at -55 °C, 15 min at 125 °C, 1000 cycles)	± 0.2 %				
Short time overload (2.5 x P ₇₀ for 60s at 70 °C)	± 0.2 %				
Long term dissipation (1000 h rated power at 70 °C)	± 0.2 %				
Resistance to soldering heat (10 s at 260 °C)	± 0.25 %				

Note

(1) TFPTs are ESD sensitive

AVERAGE RATIO R/R ₂₅ TFPTL ALL SIZES AND VALUES											
TEMP.	R/R ₂₅	TEMP.	R/R ₂₅	TEMP.	R/R ₂₅	TEMP.	R/R ₂₅	TEMP.	R/R ₂₅	TEMP.	R/R ₂₅
		-20	0.825	20	0.980	60	1.150	100	1.337	140	1.541
		-19	0.828	21	0.984	61	1.155	101	1.342	141	1.547
		-18	0.832	22	0.988	62	1.159	102	1.347	142	1.552
		-17	0.836	23	0.992	63	1.164	103	1.352	143	1.557
		-16	0.839	24	0.996	64	1.168	104	1.357	144	1.563
-55	0.702	-15	0.843	25	1.000	65	1.173	105	1.362	145	1.568
-54	0.705	-14	0.847	26	1.004	66	1.177	106	1.367	146	1.574
-53	0.708	-13	0.851	27	1.008	67	1.182	107	1.372	147	1.579
-52	0.712	-12	0.854	28	1.012	68	1.186	108	1.377	148	1.584
-51	0.715	-11	0.858	29	1.017	69	1.191	109	1.382	149	1.590
-50	0.719	-10	0.862	30	1.021	70	1.196	110	1.387	150	1.595
-49	0.722	-9	0.866	31	1.025	71	1.200	111	1.392		
-48	0.725	-8	0.869	32	1.029	72	1.205	112	1.397		
-47	0.729	-7	0.873	33	1.033	73	1.209	113	1.402		
-46	0.732	-6	0.877	34	1.037	74	1.214	114	1.407		
-45	0.736	-5	0.881	35	1.042	75	1.219	115	1.412		
-44	0.739	-4	0.885	36	1.046	76	1.223	116	1.417		
-43	0.743	-3	0.889	37	1.050	77	1.228	117	1.422		
-42	0.746	-2	0.892	38	1.054	78	1.232	118	1.427		
-41	0.749	-1	0.896	39	1.059	79	1.237	119	1.432		
-40	0.753	0	0.900	40	1.063	80	1.242	120	1.437		
-39	0.756	1	0.904	41	1.067	81	1.246	121	1.442		
-38	0.760	2	0.908	42	1.071	82	1.251	122	1.448		
-37	0.763	3	0.912	43	1.076	83	1.256	123	1.453		
-36	0.767	4	0.916	44	1.080	84	1.261	124	1.458		
-35	0.771	5	0.920	45	1.084	85	1.265	125	1.463		
-34	0.774	6	0.924	46	1.089	86	1.270	126	1.468		
-33	0.778	7	0.927	47	1.093	87	1.275	127	1.473		
-32	0.781	8	0.931	48	1.097	88	1.280	128	1.478		
-31	0.785	9	0.935	49	1.102	89	1.284	129	1.484		
-30	0.788	10	0.939	50	1.106	90	1.289	130	1.489		
-29	0.792	11	0.943	51	1.110	91	1.294	131	1.494		
-28	0.796	12	0.947	52	1.115	92	1.299	132	1.499		
-27	0.799	13	0.951	53	1.119	93	1.303	133	1.505		
-26	0.803	14	0.955	54	1.124	94	1.308	134	1.510		
-25	0.806	15	0.959	55	1.128	95	1.313	135	1.515		
-24	0.810	16	0.963	56	1.133	96	1.318	136	1.520		
-23	0.814	17	0.967	57	1.137	97	1.323	137	1.526		
-22	0.817	18	0.971	58	1.141	98	1.328	138	1.531		
-21	0.821	19	0.975	59	1.146	99	1.333	139	1.536		

Revision: 25-Oct-11

Document Number: 33027

THIS DOCUMENT IS SUBJECT TO CHANGE WITHOUT NOTICE. THE PRODUCTS DESCRIBED HEREIN AND THIS DOCUMENT ARE SUBJECT TO SPECIFIC DISCLAIMERS, SET FORTH AT www.vishay.com/doc?91000 www.vishay.com

RATIO FORMULA

ISHA

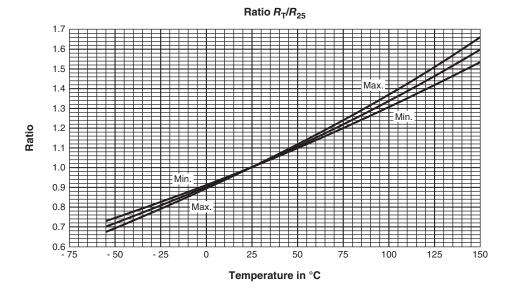
$$\begin{split} R_{\rm T} &= R_{25} \ge (9.0014 \ge 10^{-1} + 3.87235 \ge 10^{-3} \, (^{\circ}{\rm C})^{-1} \ge T + 4.86825 \ge 10^{-6} \, (^{\circ}{\rm C})^{-2} \ge T^2 + 1.37559 \ge 10^{-9} \, (^{\circ}{\rm C})^{-3} \ge T^3) \\ T_{(^{\circ}{\rm C})} &= 28.54 \ge (R_{\rm T}/R_{25})^3 - 158.5 \ge (R_{\rm T}/R_{25})^2 + 474.8 \ge (R_{\rm T}/R_{25}) - 319.85) \end{split}$$

RATIO TOLERANCES						
LOW TEMP.	HIGH TEMP.	TOL.				
-55 °C	+150 °C	±4%				
-40 °C	+125 °C	± 3 %				
-20 °C	+85 °C	±2%				
0 °C	+55 °C	±1%				
+12 °C	+40 °C	± 0.5 %				

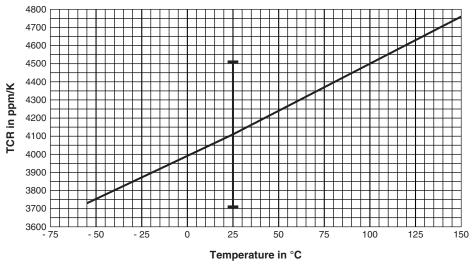
Ratio Tolerance Examples:

At 40 °C, ratio = 1.063 ± 0.5 % (0.005) so, ratio = 1.058 to 1.068 At 125 °C, ratio = 1.460 ± 3 % (0.044)

so, ratio = 1.416 to 1.504







THIS DOCUMENT IS SUBJECT TO CHANGE WITHOUT NOTICE. THE PRODUCTS DESCRIBED HEREIN AND THIS DOCUMENT ARE SUBJECT TO SPECIFIC DISCLAIMERS, SET FORTH AT www.vishay.com/doc?91000



Vishay

Disclaimer

ALL PRODUCT, PRODUCT SPECIFICATIONS AND DATA ARE SUBJECT TO CHANGE WITHOUT NOTICE TO IMPROVE RELIABILITY, FUNCTION OR DESIGN OR OTHERWISE.

Vishay Intertechnology, Inc., its affiliates, agents, and employees, and all persons acting on its or their behalf (collectively, "Vishay"), disclaim any and all liability for any errors, inaccuracies or incompleteness contained in any datasheet or in any other disclosure relating to any product.

Vishay makes no warranty, representation or guarantee regarding the suitability of the products for any particular purpose or the continuing production of any product. To the maximum extent permitted by applicable law, Vishay disclaims (i) any and all liability arising out of the application or use of any product, (ii) any and all liability, including without limitation special, consequential or incidental damages, and (iii) any and all implied warranties, including warranties of fitness for particular purpose, non-infringement and merchantability.

Statements regarding the suitability of products for certain types of applications are based on Vishay's knowledge of typical requirements that are often placed on Vishay products in generic applications. Such statements are not binding statements about the suitability of products for a particular application. It is the customer's responsibility to validate that a particular product with the properties described in the product specification is suitable for use in a particular application. Parameters provided in datasheets and / or specifications may vary in different applications and performance may vary over time. All operating parameters, including typical parameters, must be validated for each customer application by the customer's technical experts. Product specifications do not expand or otherwise modify Vishay's terms and conditions of purchase, including but not limited to the warranty expressed therein.

Hyperlinks included in this datasheet may direct users to third-party websites. These links are provided as a convenience and for informational purposes only. Inclusion of these hyperlinks does not constitute an endorsement or an approval by Vishay of any of the products, services or opinions of the corporation, organization or individual associated with the third-party website. Vishay disclaims any and all liability and bears no responsibility for the accuracy, legality or content of the third-party website or for that of subsequent links.

Except as expressly indicated in writing, Vishay products are not designed for use in medical, life-saving, or life-sustaining applications or for any other application in which the failure of the Vishay product could result in personal injury or death. Customers using or selling Vishay products not expressly indicated for use in such applications do so at their own risk. Please contact authorized Vishay personnel to obtain written terms and conditions regarding products designed for such applications.

No license, express or implied, by estoppel or otherwise, to any intellectual property rights is granted by this document or by any conduct of Vishay. Product names and markings noted herein may be trademarks of their respective owners.