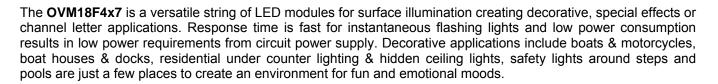
# 4 LED Module (20 modules / string)



## OVM18F4x7 Series

1 stringLength: 98 inchesContains 20 modulesUnit Price = 1 module

UL File E339817

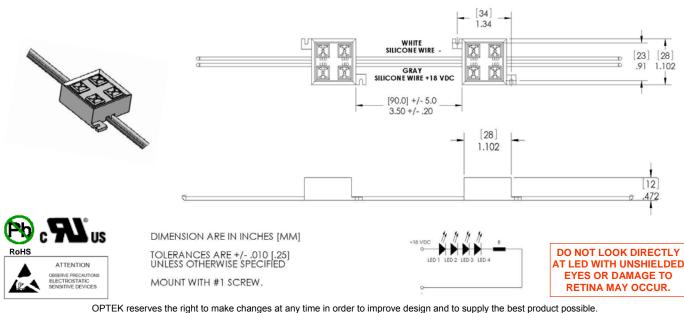


#### Applications

- Mood-setting decoration and landscape lighting
  - Special decorative interior/exterior lighting
    - Special effects stage lighting

- Channel Letters & Signs
- Large Area Back-lighting
- High-lighting pedestrian & walkway areas

Part Number	Color	Beam Angle	Dominant Wavelength or CCT	Illumination (lux@0.5m) typ	IP Rating	Housing Material	Wire Gauge
OVM18F4R7	Red		623 +/- 3 nm	24			
OVM18F4Y7	Yellow		590 +/- 3 nm	22			
OVM18F4G7	Green	120°	525 +/- 5 nm	16	67	ABS	AWG 20
OVM18F4B7	Blue		470 +/- 5 nm	8			
OVM18F4W7	White		5000 to 7000 K	20			



OPTEX reserves the fight to make changes at any time in order to improve design and to supply the best product possit



### Absolute Maximum Ratings ( $T_A = 25^{\circ}$ C unless otherwise noted)

Storage Temperature Range	-40 ~ +80 °C
Operating Temperature Range	-30 ~ +50 °C
Input Voltage	20 V
Power Dissipation	1.5 W
LED Junction Temperature	125 °C
Electrostatic Discharge Classification (JEDEC-JESD22-A114F)	Class 1C

Notes:

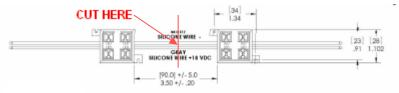
1. Lead Solder time less than 10 seconds at temperature extreme.

2. No Heat sink is required if the string is operated at ambient temperature < 35°C. For long term performance the drive voltage between 12 V and 18 V is recommended. Please contact an Optek sales representative for more information on recommended drive conditions.

#### Electrical Characteristics / module (T<sub>A</sub> = 25° C unless otherwise noted)

SYMBOL	Notes	MIN	TYP	MAX	UNITS	CONDITIONS
Power Consumption	Red/Yellow Green/Blue/White		0.8 0.4		W	V <sub>DC</sub> = 18 V
V <sub>DC</sub>	Input Voltage	18		20	V	
Net Weight	let Weight		14		g	Per module
$\lambda_{D}$	Dominant Wavelength		See chart			
2 Θ1⁄2	50% Power Angle		120		deg	V <sub>DC</sub> = 18 V

If an entire string is not required for the application, clip wires at mid-span.

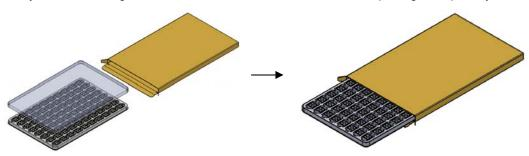


Modules can be secured onto a mounting surface with two #1 screws. Modules are waterproof and can be used outdoors. The installer is responsible for waterproofing the connection to the power source. The installer is also responsible for the use of an exterior approved power source.

#### **Package Information:**

1 tray contains 4 strings of 20 modules each.

Modules are packaged 80 per tray.



OPTEK reserves the right to make changes at any time in order to improve design and to supply the best product possible.