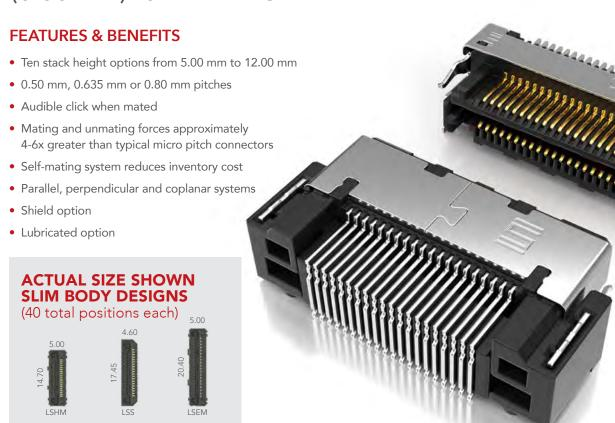




# FINE PITCH SELF MATING CONNECTORS

(0.50 mm) .0197" PITCH









### **KEY SPECIFICATIONS**

| INSULATOR<br>MATERIAL | CONTACT<br>MATERIAL | PLATING                             | OPERATING<br>TEMP RANGE | CURRENT<br>RATING  | SMT<br>COPLANARITY  | LEAD-FREE<br>SOLDERABLE |
|-----------------------|---------------------|-------------------------------------|-------------------------|--|---------------------|-------------------------|
| Black LCP             | Phosophor<br>Bronze | Au or Sn over 50 μ"<br>(1.27 μm) Ni | -55 °C to +125 °C       | LSHM: 2.0 A per pin<br>LSS: 1.7 A per pin<br>LSEM: 1.8 A per pin | (0.10 mm) .004" max | Yes                     |







# (0.50 mm) .0197" PITCH • RUGGED HERMAPHRODITIC CONNECTORS



NO. PINS PER ROW

05, 10, 20,

30, 40, 50

STYLE (Vertical) Specify

LEAD **STYLE** from chart

**LEAD** 

(Right-angle) -01 = Standard

(Right-angle) -L1 = Lubricated

#### **PLATING** OPTION

= Gold flash

on contact, Matte Tin on tail =10 µ" (0.25 µm) Gold on contact,

Matte Tin on tail

## -DV = Vertical

**TAIL** 

OPTION

-DH = Right-angle (Lead style –01 & -L1 only)

-RH = Reverse Right-angle (Lead style –01 & -L1 only

#### -S = With Shield

**SHIELD** 

OPTION

-N= Without Shield

# **-K** = (3.50 mm) .138" DIA

Polyimide film Pick & Place Pad

-TR = Tape &

Reel -FR

= Full Reel Tape & Reel (must order maximum quantity per reel; contact Samtec for quantity breaks)

### **LSHM Board Mates: LSHM Cable Mates: HLCD**

LEAD STYLE (STANDARD)

-02.5

-03.0

-04.0

-06.0



| A |  |
|---|--|
|   |  |

(3.95) .156

(4.45) .175

(5.45) .215

(7.45) .293

|       |   |   | No. (0<br>← (0<br>+<br> |
|-------|---|---|-------------------------|
| STYLE | Α | В |                         |

(1.00) .039


(1.50) .059

(2.50).098

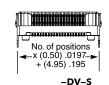
(4.50) .177

| (0.50) .0197<br>+ (4.70) .185         |
|---------------------------------------|
| <del>, - 1111111111111111111111</del> |
| <del></del>                           |
|                                       |





(4.98).196 B ∤



| LEAD STYLE    | MATED<br>HEIGHT * |
|---------------|-------------------|
| -02.5 & -02.5 | (5.00) .196       |
| -02.5 & -03.0 | (5.50).217        |
| -03.0 & -03.0 | (6.00).236        |
| -02.5 & -04.0 | (6.50).256        |
| -03.0 & -04.0 | (7.00) .276       |
| -04.0 & -04.0 | (8.00).315        |
| -02.5 & -06.0 | (8.50).335        |
| -03.0 & -06.0 | (9.00).354        |
| -04.0 & -06.0 | (10.00) .394      |
| -06.0 & -06.0 | (12.00) .472      |

<sup>\*</sup>Processing conditions will affect mated height.

LEAD (LUBRI

-L2.5

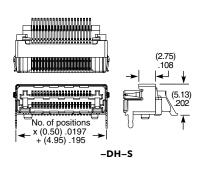
-L3.0

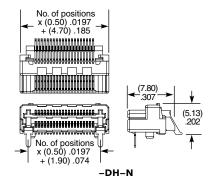
-14.0

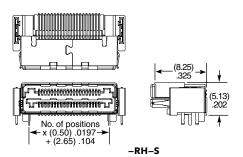
-L6.0

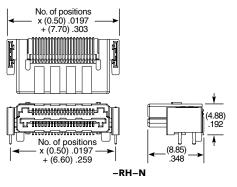


Some lengths, styles and options are non-standard, non-returnable.









View complete specifications at: samtec.com?LSHM